





Provincial Underground Mining Sector Risk Assessment Workshop Results

A focused approach to improving workplace health & safety

Table of Contents

- 1. RA: Introduction
- 2. The Swiss Cheese Model of Accident Causation
- 3. Workshop: A Tripartite and Collective Process
- **4. RA Workshop:** Attendees
- **5. RA Workshop:** Event Categories
- 6. U/G Mining Sector Risk Assessment: Heat Map
- 7. U/G Mining Sector Risk Assessment: Top 10 of 54 Identified Risks
- **8. U/G Mining Sector Risk Assessment:** Top 10 risk categories based on the highest risk within that category
- 9. Worker vs. Workshop Results: Comparison of their Top 10 Risks
- 10. Employer vs. Workshop Results: Comparison of their Top 10 Risks
- **11. RA:** Prioritize Risks
- 12. Appendix A: Workshop Process Details
- 13. Appendix B: Risk Assessment Processes/Standards
- **14. Appendix C:** Contacts

RA = risk assessment

U/G = underground

Risk Assessment: Introduction

	2013: MLITSD launched project to put in place an integrated risk assessment methodology to:
	identify risks to worker health and safety & work with employers and workers on reducing those
	risks
	provide more information to employers, workers & their representatives about risks at the
	SECTOR level

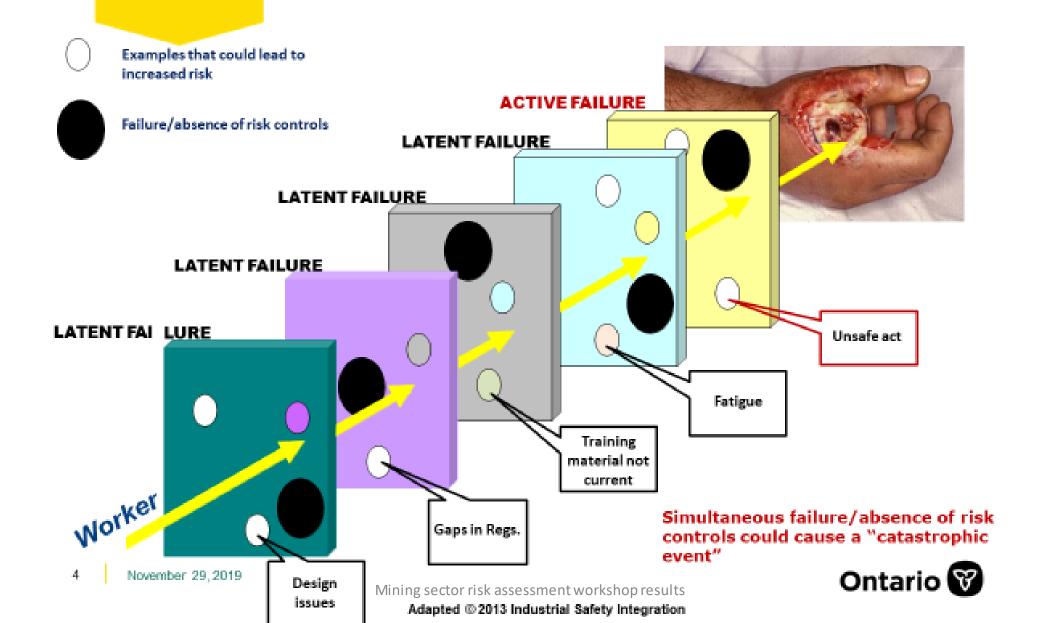
With support of the MLRC and MLITSD, WSN planned & facilitated the **Underground Mining Sector Risk**Assessment

- ☐ Harness collective wisdom across the sector in a tripartite process to focus the industry, health & safety associations (HSAs), and regulator on highest risks to health and safety
- ☐ Approach draws on industry, worker, HSA, & Ministry knowledge of risk and recognizes that one-size approach does not fit all
- ☐ Approach draws on empirical insights of risk management & operations research/decision science



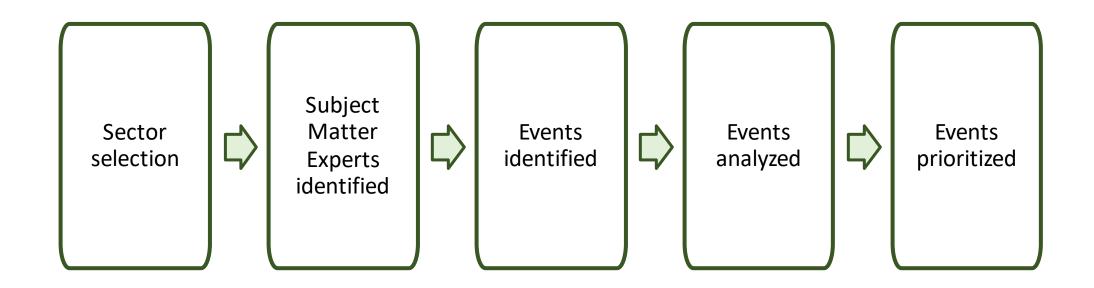
Prevention

The Swiss Cheese Model of Accident Causation



Prevention

Workshop: A Tripartite and Collective Process



Workshop: A Tripartite and Collective Process

Workshop process was open, transparent, and collaborative:

- Ensured any perspective or viewpoint was heard
- Each response received was respected and not freely edited
- Final list shared with workshop participants before the workshop
- Final workshop results reviewed/validated by industry participants

Finding acceptable solutions that all members can support:

- Only industry experts ranked the risks, not government or WSN
- Process was NOT about consensus, although the results demonstrate a significant degree of convergence



Risk Assessment Workshop: Attendees

SUBJECT MATTER EXPERTS			
#	Name	Company/Representative	
1	Craig Allair	Vale	
2	Richard Claveau	Newmont	
3	Nav Gill	KGHM	
4	Billy Smith	Glencore	
5	Jerry Thibeault	Vale	
6	Chris Betsill	Redpath	
7	Loye Halteman	Barrick	
8	Jake Hughes	Technica	
9	Michelle Hulme	Vale	
10	Darren Raymond	Compass Minerals	

WORKSHOP PARTICIPANTS			
# Name		Company/Representative	
1	Derek Budge	Mining Legislative Review Committee	
2	Malcom Mills	Mining Legislative Review Committee	
3	Rick Legree	Barrick: Worker Advisor	
4	Scott Secord	MLITSD: Inspector	
5	Tom Welton	Workplace Safety North: Tech Support	
6	Robert Marin	Workplace Safety North: Facilitator	
7	Sam Barbuto	Workplace Safety North: Facilitator	
8	Tiana Larocque	Workplace Safety North: Tech Support	
9	Tricia Valentim	Workplace Safety North: Tech Support	
10	Harsim Kalsi	MLITSD: Provincial Mining Coordinator	

MLITSD: Ministry of Labour, Immigration, Training, and Skills Development

Worker Representation

Employer Representation



Risk Assessment Workshop: Event Categories

- Equipment, materials, machinery
- 2. Fire and explosion
- Musculoskeletal disorder hazards
- 4. Ground Control
- 5. Occupational illness/disease

- 6. Environment
- 7. Psychosocial hazards
- 8. New/young workers
- 9. Temperature stress
- 10. Work practices
- 11. Water management
- 12. Shaft hazards

Risk Assessment: Prioritize risks

- > The purpose of this stage is to assess the level of risk and establish risk priorities
- ➤ **Risk**, which is the **average Likelihood (L)** multiplied by the **average Consequence (C)** for each event, then is categorized with respective risk ratings using the **Risk Matrix (Heat Map)**

	Almost Certain (5)	5	10	15	20	25
0	Very Likely (4)	4	æ	12	16	20
LIKELIHOOD	Likely (3)	3	6	9	12	15
	Unlikely (2)	2	4	6	8	10
	Rare (1)	1	2	3	4	5
•		Low (1)	Minor (2)	Moderate (3)	Major (4)	Extreme (5)

Risk Matrix Result	Risk Rating
20 to 25	Critical
12 to 16	High
5 to 10	Moderate
1 to 4	Low

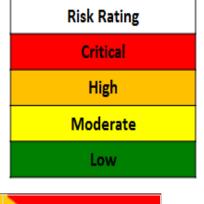


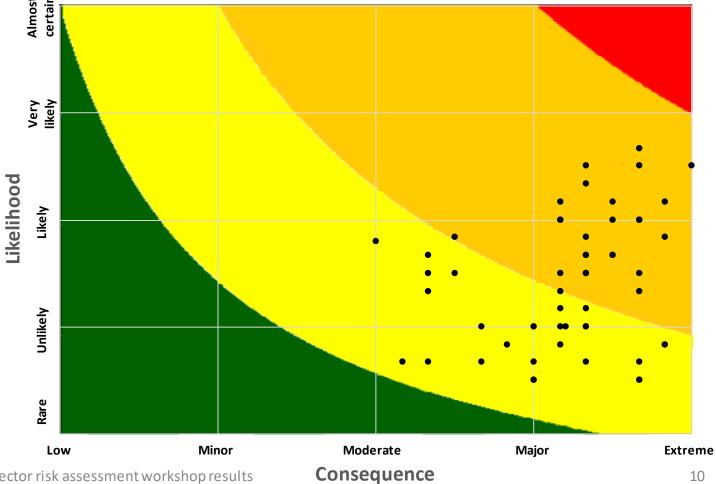


U/G Mining Sector Risk Assessment: Heat Map

Likelihood	Description		
[1] Rare	Very low probability for unwanted event to occur in the next year [or less than 5% of occurrence]		
[2] Unlikely	Low probability for unwanted event to occur in the next year [or between 5%-20% chance of occurrence]		
[3] Likely	It is possible for unwanted event to occur in the next year [or between 20%-50% chance of occurrence]		
[4] Very likely	High probability for unwanted event to occur in the next year [or between 50%-90% chance of occurrence]		
[5] Almost certain	Unwanted event is almost certain to happen in the next year [or 90% or greater chance of occurrence]		

Consequence Description		
[1] Low	No injury or illness [or negligible impact/importance]	
[2] Minor	First aid treatment (no lost time) [or minor impact/importance]	
[3] Moderate	Temporary disability (lost time): Injury/illness [or moderate impact/importance]	
[4] Major	Serious event/critical injury or critical illness [or major impact/importance]	
[5] Extreme	Fatality or permanent disability [or extreme impact/importance]	





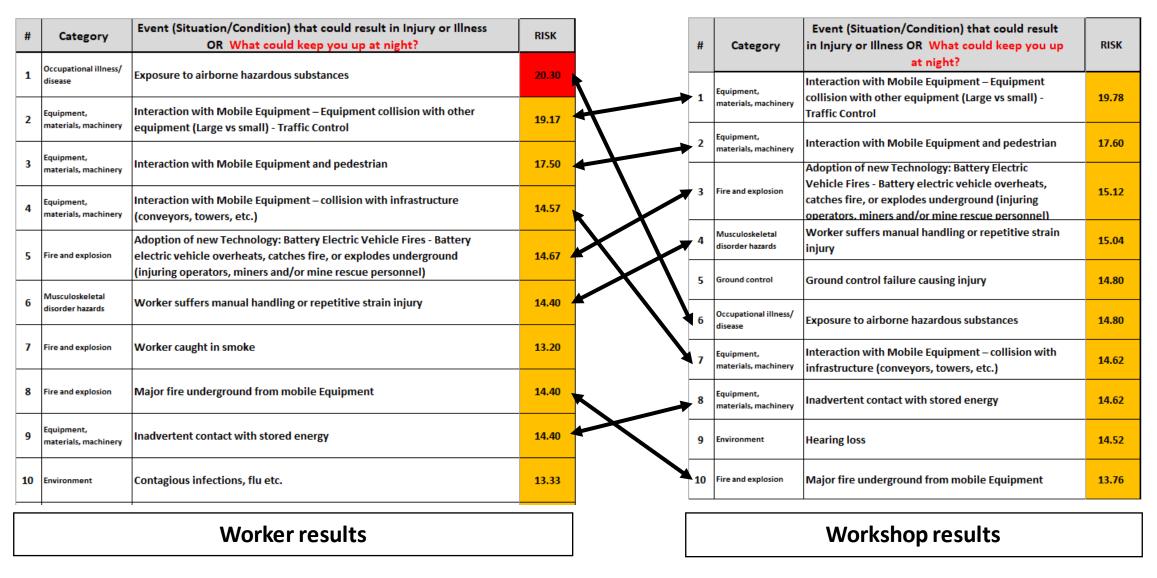
U/G Mining Sector Risk Assessment: Top 10 of 54 identified events

	Rank	Category	Event (Situation/Condition) that could result in Injury or Illness OR What could keep you up at night?	Risk
	4		Interaction with Mobile Equipment – Equipment collision with other equipment (Large vs small) - Traffic Control	19.78
r	7	Equipment, materials, machinery	Interaction with Mobile Equipment and pedestrian	17.60
	3	iFire and explosion	Adoption of new Technology: Battery Electric Vehicle Fires - Battery electric vehicle overheats, catches fire, or explodes underground (injuring operators, miners and/or mine rescue personnel)	15.12
	4	Musculoskeletal disorder hazards	Worker suffers manual handling or repetitive strain injury	15.04
	5	Ground control	Ground control failure causing injury	14.80
	6	Occupational illness/ disease	Exposure to airborne hazardous substances	14.80
	,	Equipment, materials, machinery	Interaction with Mobile Equipment – collision with infrastructure (conveyors, towers, etc.)	14.62
		Equipment, materials, machinery	Inadvertent contact with stored energy	14.62
	9	Occupational illness/disease	Hearing loss	14.52
	10	Fire and explosion	Major fire underground from mobile Equipment	13.76

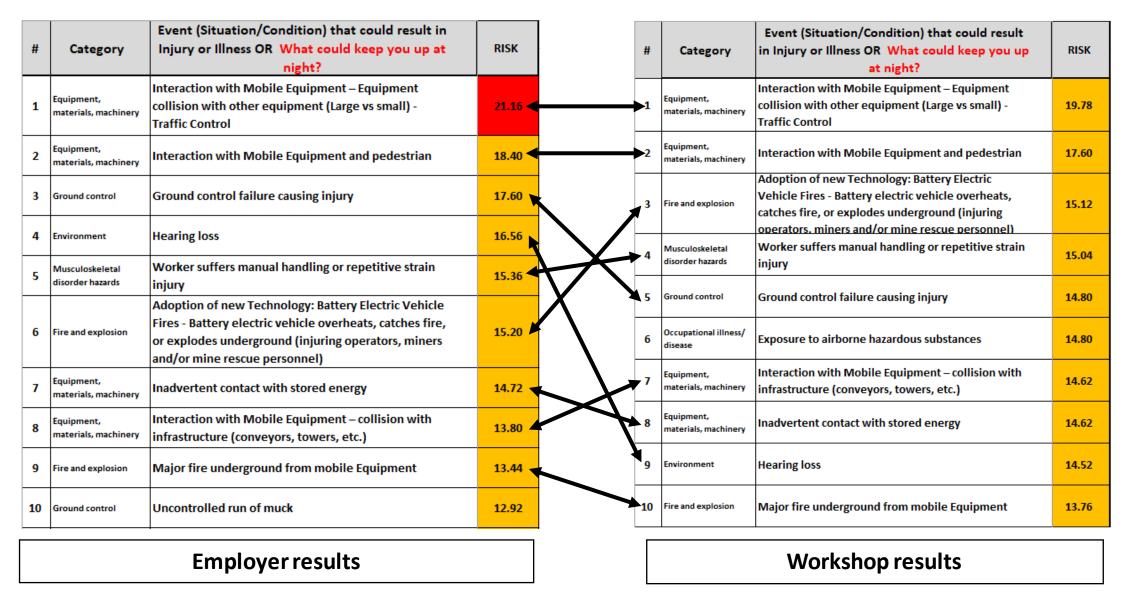
U/G Mining Sector Risk Assessment: Top 10 risk by category

Rank	Category	Event (Situation/Condition) that could result in Injury or Illness OR What could keep you up at night?	
1	Equipment, materials, machinery	Interaction with Mobile Equipment – Equipment collision with other equipment (Large vs small) - Traffic Control	
2	Equipment, materials, machinery	Interaction with Mobile Equipment and pedestrian	
3	Fire and explosion	Adoption of new Technology: Battery Electric Vehicle Fires - Battery electric vehicle overheats, catches fire, or explodes underground (injuring operators, miners and/or mine rescue personnel)	
4	Musculoskeletal disorder hazards	Worker suffers manual handling or repetitive strain injury	
5	Ground control	Ground control failure causing injury	
6	Occupational illness/ disease	Exposure to airborne hazardous substances	
7	Equipment, materials, machinery	Interaction with Mobile Equipment – collision with infrastructure (conveyors, towers, etc.)	
8	Equipment, materials, machinery	Inadvertent contact with stored energy	
9	Environment	Hearing loss	
10	Fire and explosion	Major fire underground from mobile Equipment	

Worker vs. Workshop Results: Top 10 comparison



Employer vs. Workshop Results: Top 10 comparison



Appendix A: Workshop Process Details

- 1. A sector is identified and defined for risk assessment
- Subject matter experts (SMEs) from the selected sector are identified
- 3. Each of the selected SMEs list (identify) the situations or conditions (events) that could lead to injury or illness with appropriate evidence for each event (pre-workshop)
- 4. The lists are collected and amalgamated into one list (pre-workshop)
- The amalgamated list is sent to each SME for review (pre-workshop)
- 6. A workshop is scheduled for the analysis and prioritization of each identified event on the amalgamated (final) list
- Workshop conducted in blended face-to-face and videoconferencing format in light of necessary COVID-19
 pandemic precautionary measures.
- For each identified event on the list, SMEs contribute toward a robust discussion, generating deeper objective understanding and allowing for all perspectives to be heard (comments are NOT attributed)
- 9. After each discussion for each identified event, each SME "votes" (based on identified criteria/scale) to lock in a value judgement on likelihood of the event occurring and severity of the consequence if the event was to occur
- 10. Electronic voting tools are used to make voting easy and anonymous; results on each event are instantaneous
- 11. Project manager takes results to create a risk profile/heat map for the sector
- 12. Results validation includes "smell test" by industry SMEs before releasing final results



Appendix B: Risk Assessment Processes/Standards

- 1. Bayesian Analysis
- 2. Bow-tie analysis
- Brainstorming (e.g. what-if)
- 4. Business impact analysis
- 5. Cause and effect analysis
- 6. Checklists
- 7. Computer Hazard and Operability Studies (CHAZOP)
- 8. Consequence Analysis (also called Cause-Consequence Analysis)
- 9. Likelihood/Consequence matrix
- 10. Construction Hazard Assessment and Implication Review (CHAIR)
- 11. Decision tree
- 12. Delphi technique
- 13. Energy Barrier Analysis (or Energy Trace Barrier Analysis)
- 14. Environmental risk assessment
- 15. Event tree analysis
- 16. Failure Mode and Effect Analysis (FMEA)
- 17. Failure mode, effect and criticality analysis
- 18. Fault Tree Analysis
- 19. Fishbone (Ishikawa) Analysis

- 20. Hazard analysis and critical control points
- 21. Hazard and Operability studies (HAZOP)
- 22. Human reliability analysis
- 23. Job Safety Analysis (JSA)
- 24. Level of Protection Analysis (LOPA)
- 25. Markov analysis
- 26. Monte Carlo
- 27. Preliminary Hazard Analysis (PHA)
- 28. Reliability centered maintenance
- 29. Scenario analysis
- 30. Sneak circuit analysis
- 31. Structured/semi-structured interviews
- 32. SWIFT (i.e. structured what-if)
- 33. Systemic Cause Analysis Technique (SCAT)
- 34. Human Error Analysis (HEA)
- 35. Workplace Risk Assessment and Control (WRAC)

Risk Management Standards:

- 1. Risk Management Principles and Guidelines (ISO 31000:2009)
- 2. Risk Assessment Techniques (ISO/IEC 31010:2009)
- 3. OH&S Hazard Identification and Elimination and Risk Assessment and Control (CSA Z1002)
- 4. Process Safety Management (CSA Z767-17)
- 5. Enterprise Risk Management (COSO 2004)

- 6. Global Minerals Industry Risk Management (GMIRM)
- 7. International Council on Mining & Metals (ICMM)

* Not an exhaustive list



Appendix C: Contacts

For additional information or questions, please contact:

Robert Marin

Open Pit and Surface Plants Health and Safety Specialist Workplace Safety North

RobertMarin@workplacesafetynorth.ca

Sam Barbuto

Health and Safety Specialist
Workplace Safety North
SamBarbuto@workplacesafetynorth.ca

