

Reducing diesel particulate matter in underground mines: Two successful examples



workplacesafetynorth.ca

© Workplace Safety North, 2022

Reducing diesel particulate matter in underground mines: Two successful examples

The information contained in this material is provided as a guide only. WSN recognizes that individual companies must develop health and safety policies and programs that apply to their workplaces and comply with appropriate legislation. It is generally current to the best of our knowledge, having been compiled from sources believed to be reliable.

This material does not constitute legal advice. While the information provided, including references to legislation and established practice, is current at the time of printing, it may become out-of-date or incomplete with the passage of time.

No warranty, guarantee or representation is made by WSN as to the absolute correctness or sufficiency of any information contained in this material and WSN assumes no responsibility in connection therewith; nor can it be assumed that all acceptable safety measures are contained in this material, or that other or additional measures may not be required in particular or exceptional circumstances.

While WSN does not undertake to provide a revision service or guarantee accuracy, we shall be pleased to respond to your individual request for information at any time. WSN assumes no responsibility or liability for any errors or inaccuracies that may appear in this material.

All rights reserved. This material is furnished under license and may only be used or copied in accordance with the terms of such license. The material contained within is protected by copyright. The reproduction or transmission of all or any part of this material without the prior written consent of WSN is a violation of national and international copyright laws.

Except as permitted by such license, no part of this documentation may be reproduced, translated, stored in a retrieval system, or transmitted, in any form or by any means, electronic, mechanical, recording, or otherwise, without the prior written permission of WSN.

TRADEMARK NOTICE

The WSN logo is a trademark of Workplace Safety North.

For additional copies of this material or for further information please contact: Workplace Safety North 690 McKeown Avenue, P.O Box 2050 Station Main North Bay, Ontario P1B 9P1 Toll free: 1-888-730-7821 (Ontario) Fax: 705-472-5800 workplacesafetynorth.ca

WE RESPECT YOUR PRIVACY

WSN values our clients and thanks you for your confidence in using WSN for your training, products, and services. As our client, you trust us with your personal information. We respect that trust and want you to be aware of our commitment to protect the information you share in the course of doing business with us. For more information, contact us at the above toll-free number.

Acknowledgements

Workplace Safety North wants to acknowledge the contributions of the Workplace Environment Technical Advisory Committee (WE-TAC), as well as all the companies that submitted and participated in gathering information to develop this document for industry.

Workplace Environment Technical Advisory Committee - 2021

Keith Birnie, Coordinator, WE-TAC Workplace Safety North Judit Nelson Workplace Safety North Adam May Sudbury Integrated Nickel Operations, a Glencore Company Nicole Gisby Sudbury Integrated Nickel Operations, a Glencore Company Heather Packard Vale Canada Ltd. Hannah Demers Barrick Hemlo Francis Koomson **Evolution Mining-Red Lake Operation** Pino Spigarelli **Dumas Mining** Robert Stoyanoff WSP Canada Inc. Glenn Staskus Ministry of Labour, Training and Skills Development Kyle Watson Ministry of Labour, Training and Skills Development Dr. Enrique Acuna-Duhart Natural Resources Canada (CanmetMINING) Dr. Stephen Hardcastle **BBE** Group Dr Alison Godwin Laurentian University-School of Human Kinetics Dr Victoria Arrandale Dalla Lana School of Public Health, University of Toronto

Foreword

Diesel engine exhaust (DEE), including the diesel particulate matter (DPM) and the gaseous/vapour phase, has been classified by the International Agency for Research on Cancer (IARC) of the World Health Organization (WHO) as carcinogenic to humans (Group 1). For many years, diesel engines have been the workhorse in a large number of industries including mining. The exhaust from diesel engines contains particulate matter, nitrogen oxides, carbon monoxide, carbon dioxide, polycyclic aromatic hydrocarbons, sulfur oxides, metals, and many other chemicals ^[1].

This reference document is intended as a resource to assist Ontario mining operations in developing awareness regarding the complex mixture of DEE created during diesel fuel combustion. It also addresses associated health effects and the development of internal programs for controlling DEE/DPM exposures. Finally, this guide also contains examples based on site successes in controlling DEE/DPM exposures.

Although it is recognized that elimination by using alternate energy sources such as electrification of equipment is the most efficient strategy for eliminating worker exposure to DEE/DPM, this document focuses on engineering and administrative controls used for reducing the DPM component of the DEE.

This document was prepared by the Workplace Safety North (WSN) Workplace Environment Technical Advisory Committee (WE-TAC). WSN gratefully acknowledges the contributions of all members as well as the companies that submitted and participated in gathering information to develop this document for industry.

Table of Contents

Ac	knowledgement	.iii
Fo	ward	.iv
1.	Introduction	1
2.	Definition	1
3.	Who can be exposed to diesel exhaust and particulates?	1
4.	Health effects	2
	4.1 Short-term (acute) health effects	2
	4.2 Long-term health effects	2
5.	Standards in place to protect miners and other workers from diesel exposures	2
	5.1 Underground mines	3
6.	Controlling diesel exhaust and particulate exposure	3
7.	Example of control strategies applied by operating mines	5
8.	References	6
AP	PENDIX A: Example 1 - Barrick Hemlo DPM Management 2014-2021	. 11
AP	PENDIX B: Example 2 - Musselwhite Mine DPF Installation Project	. 25
Ad	ditional resource material	. 34

Reducing diesel particulate matter in underground mines: Two successful examples

1. Introduction

Diesel engines provide power to a wide variety of vehicles, heavy equipment, and other machinery used in many industries including mining, transportation, construction, agriculture, maritime, and manufacturing operations. The exhaust from diesel engines contains particulate matter, nitrogen oxides, carbon monoxide, carbon dioxide, polycyclic aromatic hydrocarbons, sulfur oxides, metals, sulphates, and many other chemicals^[1]. The composition of the mixture varies depending on many factors including engine type, operating conditions, lubricating oil, additives, emission control systems, maintenance, and fuel composition^[2]. Diesel exhaust exposure presents an inhalation health hazard to workers.

This document will focus mainly on the particulate component of diesel exhaust, commonly referred to as diesel particulate matter (DPM). Results from animal studies indicate that this component contributes more to lung cancer outcomes than the gas/vapour phase component. Key studies of cancer in humans have focused on assessment of airborne elemental carbon ^[1] as a surrogate measure of DPM exposure. The International Agency for Research on Cancer (IARC) classifies diesel engine exhaust as a known human carcinogen (IARC Group 1) associated with lung cancer. It is also associated with acute health effects including irritation of the eyes and upper respiratory tract, light-headedness, nausea, cough, phlegm, and allergic reactions.

The objective of the project is to provide a resource regarding:

- the complex mixture of DEE, DPM, and other chemical agents emitted during diesel fuel combustion,
- the associated health effects,
- methods of controlling exposures, with a focus on the particulate phase component of DEE, and
- examples of site successes of controlling DEE/DPM exposures.

2. Definition

DPM is a component of DEE that includes soot particles that are made up primarily of elemental carbon, metallic abrasion particles, sulfates, and silicates. DPM particulates have a solid core consisting of elemental carbon, combined with other substances condensed onto the surface during generation, including polycyclic aromatic hydrocarbons (PAHs)^[3].

3. Who can be exposed to diesel exhaust and particulates?

Occupations with potential exposure to DEE/DPM include miners, construction workers, heavy equipment operators, bridge and tunnel workers, railroad workers, oil and gas workers, loading dock workers, truck drivers, material handling operators, farmworkers, long-shoring workers, and auto, truck and bus maintenance garage workers.

Most heavy- and medium-duty trucks are equipped with diesel engines, as well as mining equipment, buses, locomotives and ships, bulldozers, tractors, and other types of equipment such as bucket lifts and diesel-fueled generators.

Approximately 9,100 workers in the Ontario mining industry are estimated to be exposed to DEE emissions ^[4]. CAREX Canada estimates that approximately 56% of mine workers exposed to DEE in Ontario are exposed at high levels due to the accumulation of emissions in underground operations.^[4]

4. Health effects

4.1 Short-term (acute) health effects

Elevated short-term inhalation exposure to DEE is associated with coughing, headache, dizziness, dyspnea, bronchial constriction, and eye and respiratory tract irritation that can be severe enough to distract or disable miners and other workers. Exposures at very high levels can lead to systemic asphyxiation due to carbon monoxide poisoning.

4.2 Long-term health effects

Long term exposure to DEE is associated with an increased risk of chronic health effects, including cardiovascular, cardiopulmonary and respiratory diseases, lung cancer, and possibly bladder cancer. DPM is classified as a Group 1 (carcinogenic to humans) by the IARC. Exposure to DEE is associated with lung cancer, with limited evidence that it may also cause bladder cancer ^[1]. Cardiovascular disease is also linked to exposure to particulate matter air pollution, of which diesel emissions are a major contributor ^[5].

5. Standards in place to protect miners and other workers from diesel exposures

In Ontario, health and safety in mining operations fall under the jurisdiction of Regulation 854 - *Mines and Mining Plants*, made under the *Occupational Health and Safety Act* (OHSA). Specifically, the requirements for limiting worker inhalation exposure to DEE are prescribed under Subsection 183.1 (5). Worker exposure to DEE in industrial, agricultural, and construction sectors is regulated under other regulations made under the OHSA.

The Ministry of Labour, Training and Skills Development (MLTSD) enforces legislative requirements governing DEE and DPM. The MLTSD is proposing to add a new listing for DPM under Table 1 (Ontario Table of Occupational Exposure Limits) prescribed under Regulation 833 (*Control of Exposure to Biological or Chemical Agents*), with a time-weighted average limit (TWA) of 160 μ g/m³ as total carbon (TC). Considering that this change is expected to occur in the near future, as it has happened in the other provinces such as Saskatchewan ^[6], it will be important for companies to review existing controls for the required efficacy to appropriately reduce worker's exposure to DEE/DPM.

5.1 Underground mines

- Under Subsection 183.1(5) of Regulation 854, a miner's personal exposure to DPM must not exceed a time-weighted average (TWA) exposure of 400 micrograms per cubic metre (µg/m³) as TC, which is approximately equivalent to 308 µg/m³ as elemental carbon (EC) in the mining environment.
- Feasible engineering and administrative controls are required to reduce a miner's exposure to or below the TWA or the action level imposed by the operation.
- Respiratory protection must be used to supplement feasible engineering and administrative controls if such controls do not reduce a miner's exposure to DPM to levels below prescribed requirements, or if the use of engineering and administrative controls is not feasible. Requirements of a Respiratory Protection Program are noted in Sections 9 to 13 in Regulation 833 made under the OHSA.
- Other requirements may include:
 - o fueling practices, including sulfur content and fuel additives,
 - o maintenance of diesel-powered equipment,
 - o limits on engine emissions,
 - annual training for miners,
 - use of diesel control boards to limit the allowable amount of equipment that can run in a workplace based on available air flow,
 - o exposure monitoring, and
 - o recordkeeping under Section 183 of Regulation 854.

6. Controlling diesel exhaust and particulate exposure

Control strategies should be developed and maintained to eliminate, where practicable, DEE/DPM exposure. Where elimination is impracticable, potential and existing hazards associated with worker exposure to DEE/DPM should be controlled. A reasonable strategy is best developed following the Hierarchy of Controls, where control strategies are ranked from the most effective (elimination or substitution) to the least effective (personal protective equipment). The Hierarchy of Controls is depicted to the right.



Eliminating the hazard or substituting the process by replacing diesel powered engines with electric or other types of power sources is the most effective strategy to eliminate worker exposure to DEE/DPM. The use of alternate fuels, such as biodiesel, is an example of substitution to reduce exposure, but potential risks introduced by alternative power sources or fuels must be taken into consideration.

Where elimination or substitution are not possible or practical, **engineering controls** provide the most effective strategy for reducing worker exposure to DEE/DPM. A combination, or layering, of controls is often required. Examples include ^[3]:

- performing routine preventive maintenance of diesel engines to minimize emissions and to help with their efficiency,
- installing engine exhaust treatment systems such as diesel particulate filters (DPFs), catalysts and/or converters, along with implementing a strict maintenance program that can achieve a particle trapping efficiency ranging from 80 to 99% ^[7,8].
- installing cleaner burning or low-emission diesel engines (e.g., Tier 4+ engines),
- using special fuels or fuel additives (e.g., biodiesel),
- providing positive pressure cabs with filtered air,
- maintaining the body of a vehicle to make sure that exhaust is not leaking into the cab or passenger area, and
- installing or upgrading the main or auxiliary ventilation systems, such as tailpipe or stack exhaust vents, to capture and remove emissions in maintenance shops or other indoor locations.

If a ventilation control system (VCS) such as ventilation-on-demand (VOD) is available, manually or automatically modify ventilation airflow distributions to accommodate diesel-powered total engine horsepower operating in the working area.

Administrative controls refer to changes in the way people work or how work tasks are performed to reduce or eliminate the hazard. Examples include ^[3]:

- awareness training for workers about the exposure to diesel exhaust and proper use of control measures,
- following regular maintenance of diesel engines,
- limiting speeds and using one-way travel routes to minimize traffic congestion,
- prohibiting and/or restricting unnecessary idling or lugging of engines (i.e. idling policies),
- restricting the amount of diesel-powered equipment and total engine horsepower operating in a given area,
- ensuring that the number of vehicles operating in an area does not exceed the capacity of the ventilation system (e.g. diesel control boards, dispatch system controls, etc.),
- designating areas that are off-limits for diesel engine operation and/or personnel travel, and
- reducing the hours of work exposed to diesel exhaust through scheduling.

Further to what was noted previously on **personal protective equipment** (PPE), such as respirators, PPE must only be used as a measure if the more effective measures under the Hierarchy of Controls are not obtainable, are impracticable, or do not eliminate or fully control the hazards.

Although it is recognized that the elimination of diesel exhaust hazards, through the use of alternate energy sources such as electrification of equipment, is the most efficient strategy for eliminating worker exposure to DEE/DPM, this document focuses more on engineering and administrative controls used for reducing worker exposure to the DPM component of diesel exhaust.

7. Examples of control strategies applied by operating mines

Two illustrative case studies are provided for sites that have successfully implemented controls to reduce exposure to diesel particulate matter:

- 1. Barrick Hemlo DPM Management 2014-2021
- 2. Musselwhite Mine DPF Installation Project

Example 1 - Barrick Hemlo DPM Management 2014-2021 ^[9]

Barrick Hemlo has been working to reduce DPM exposure. To achieve this, several different control strategies have been implemented. **Table 1** summarizes the Barrick Hemlo experience in controlling DPM. An accompanying slide deck is also presented in **Appendix A**. The table presents the challenges faced while implementing the control strategy, how the challenges were overcome, and the results/benefits of implementing changes.

Based on discussion with Barrick Hemlo, it was noted that the success of these different control strategies were dependent on the collaborative effort of all departments. This included weekly department meetings, especially at the onset of the project, to discuss the issues so that solutions could be put into place. In addition, it was important to work on one variable (control strategy) at a time to determine what worked and what did not. Once a particular control strategy was deemed successful, another control strategy was tried to determine its effect in lowering diesel emissions.

Moreover, Barrick's rationale was to start with the equipment that had the majority of the horsepower in the fleet, which included the larger equipment (such as scoop trams and haulage trucks). The specific issues with the smaller diesel equipment, which can generate a lot of emissions, have not been specifically addressed in this document. Note however that, generally, smaller engines do not create the heat for passive regeneration filters to burn off particulate, which leads to plugging of the filters (and subsequently, more cleaning and replacing of the filters).

Although 'active' diesel particulate filters assist with generating the heat required to burn off particulate, Barrick Hemlo (at the time) decided against implementing 'active' filters due to the costs of implementation. Currently, Barrick is working with a manufacturer to help find solutions for the smaller diesel engines. Some of the possible solutions include testing 'passive filters' with a DOC (Diesel Oxidation Catalyst—piece before the filter), or to coat the filter itself with the catalyst to help lower the regeneration temperature. The results of these strategies may be communicated in a future revision of this document.

Example 2 – Musselwhite Mine DPF Installation Project ^[10]

Similar to Barrick Hemlo, Musselwhite Mine has been working at reducing workers' exposure to DPM through the implementation of different control strategies. Their experience at controlling DPM at Musselwhite Mine, in particular through the use of diesel particulate filters (DPF), is presented in a slide deck in **Appendix B**. Beginning in the fall of 2013, various areas of the mine had started to become affected by high concentrations of DPM, such as the mechanical shop at the 488 metre level. Initially, to reduce worker's exposure to DPM, Musselwhite Mine reduced shift lengths in the shop and implemented

mandatory respiratory protection in other areas of the mine that were affected by DPM. This resulted in adversely affecting the equipment output in the shop and the morale of those workers that had to wear respirators in designated locations of the mine.

Furthermore, providing additional ventilation in a timely manner, was not considered feasible or cost effective based on the existing mine configuration.

Since these control strategies were not considered viable or the most effective, Musselwhite decided to try DPFs. Like the Barrick Hemlo experience, Musselwhite worked with a supplier of DPFs to first target the larger pieces of equipment, such as scoop trams and haulage trucks. The maintenance department, using a collaborative approach with other departments, was instrumental in developing the business cases by testing, documenting, planning, and bringing experts to site to assist in the proper implementation of DPFs. Since the implementation of the filters, the DPM levels have decreased to well below the Occupational Exposure Limits (OELs) and Corporate Action Limits.

Although the results have been very sustainable and positive, the DPF's are "maintenance intensive" requiring a coordinated team effort along with investment to keep them performing optimally. To provide a cost-effective approach and to minimize delays, Musselwhite decided to clean their filters in-house with the use of an FSX filter cleaning system.

8. References

- 1. International Agency for Research on Cancer (IARC, 2013). Diesel and gasoline engine exhausts and some nitroarenes. IARC Monographs on the evaluation of carcinogenic risks to humans 105:1-703. Available from: <u>http://monographs.iarc.fr/ENG/Monographs/vol105/mono105.pdf</u>
- 2. National Toxicology Program (NTP, 2016). Report on Carcinogens, Fourteenth Edition. Research Triangle Park, NC: US Department of Health and Human Services, Public Health Service. Available from: <u>https://ntp.niehs.nih.gov/ntp/roc/content/profiles/dieselexhaustparticulates.pdf</u>
- **3.** OSHA MSHA Hazard Alert Diesel Exhaust/Diesel Particulate Matter. Available form: <u>https://www.osha.gov/dts/hazardalerts/diesel_exhaust_hazard_alert.html</u>
- **4.** CAREX Canada (2014). Data outputs from eWORK tool [version 1.0, November 24, 2014]. Available from: <u>www.carexcanada.ca</u>
- **5.** R Brook et al. Particulate Matter Air Pollution and Cardiovascular Disease. Circulation. 2010;121:2331–2378.
- 6. The Mines Regulations, 2018, Chapter S-15.1 Reg 8, S14-2(3) (f) (effective April 6, 2019)
- 7. OCRC Diesel Particulate Matter Control Strategies in Mining April 2017, <u>http://www.occupationalcancer.ca/wp-content/uploads/2017/04/Diesel-Particulate-Controls_Mining_Final-1.pdf</u>
- 8. OCRC Controlling Diesel Particulate Matter in Underground Mines June 2017, https://www.occupationalcancer.ca/2017/controlling-dpm-in-mining/
- 9. Barrick Hemlo DPM Management 2014-2021 (Hannah Demers).
- 10. Musselwhite Mine DPF Installation Project MDEC 2017 conference

Controlstrategy	Controltype	Challenge of implementation	How challenges were overcome (Solutions)	Results/benefits of change
Updating the underground equipment fleet	Substitution	 Cost of new equipment 	 Increased investment into the mine and life of mine was extended 	 Replacing older lower-tier engines with equipment containing Tier 4 Final engines creates lower emissions.
		 Determining which equipment should have filters (DPF) 	 Many area (fixed) air sampling monitors were placed strategically throughout the mine with repeated sampling over one year Personal sampling on operators of specific equipment 	 Sampling showed that the larger amount of horsepower put out by the smaller amount of the larger pieces of equipment was the biggest issue.
Engine filtration (diesel particulate filter-DPF)	Engineering	 Finding a supplier to work with us 	 Reached out to other sites Maintenance department reaching out to their contacts. Conducting research 	 Filter change-out times
		 Ease of Installation and removal of filters 	 Supplier working hands on with maintenance underground to modify equipment, allowing for ease of installation and removal of filters 	dropped from half a shift to approximately 30 minutes on our large AD30 trucks.
		 Not knowing when to clean filters (no means of indication- back pressure monitor) Logistics of cleaning DPF filters at a location far from site 	 Installed back pressure monitors to determine when filters were plugging and to know when they needed to be cleaned (i.e. light in 	 More timely cleaning of filters resulted in fewer emissions and was easier on the equipment and the filter.


Table 1: Summary of control strategies for managing diesel particulate matter (DPM) for case example 8.1.

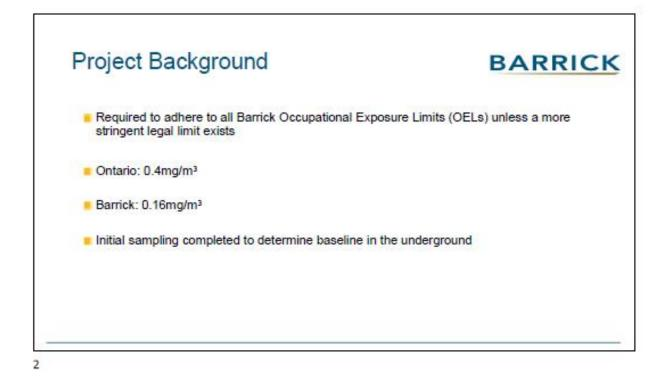
Controlstrategy	Controltype	Challenge of implementation	How challenges were overcome (Solutions)	Results/benefits of change
		 causing shipping and quick turnaround of filters Cleaning report was very basic with supplier not being available to answer questions (e.g. although cleaned, what is the state of the filter— damaged, etc.) 	 operator cab flashed to indicate cleaning required) Considered in-house versus finding a contractor closer to site; benefit was to use a contractor closer to site to resolve issues 	 A contractor was found closer to site to deal with logistical issues. Clear expectations were set with the contractor performing the cleaning.
Engine filtration (diesel particulate	Engineering	 Knowing when to replace filter after (X) amount of filter cleaning 	 Conduct emissions testing at certain number of hours (e.g. 250 hour PM) to monitor filter efficiency and health Company can determine threshold in conjunction with manufacturer Indicators of efficiency and health: CO and NO₂ emissions and smoke dot tests were worse with time; air sampling showed increase in DPM concentrations 	 The benefits of using emissions testing and air sampling as an indicator of filter efficiency and health are decreased emissions due to proper filter change out schedules.
filter-DPF)		 Achieving engine temperatures required for regeneration 	 Directed as much hauling as possible up ramp while loaded to achieve required engine temperatures for regeneration Catalyst coatings on DPFs and fuel borne additive to allow for a lower regeneration temperature Supplier assisted with developing these options 	 Filters regenerated more often with higher reliability, reducing the frequency of required filter changes.

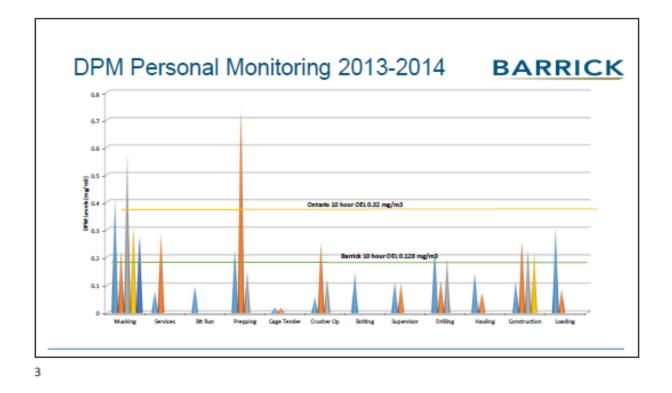
Controlstrategy	Controltype	Challenge of implementation	How challenges were overcome (Solutions)	Results/benefits of change
		 Operator buy-in and understanding 	 Training with operators from diesel specialist and filter suppliers Sharing sampling results and smoke dot test results A lot of discussion with operators during change implementation; what results were expected, then confirming and sharing results 	 Operators were much more engaged in the project when they started to see actual changes, such as noticing a physical difference to how much soot was in equipment tailpipes. Operator ownership was paramount to ensuring that filters were changed if the back pressure lights came on or if any other issues occurred.
Fuel management - biodiesel	Substitution	 Seasonal temperature variations cause issues for fuel Finding a supplier to provide biofuel despite temperature challenges for part of the year 	 Finding a local supplier who understands temperature challenges and was willing to work with the mine to adjust fuel blend to meet seasonal temperature variations 	 A reliable fuel supply from Thunder Bay was found that can be adjusted as required for temperature fluctuations. Changing fuel was the first control put into place, and sampling showed a marked decrease in DPM levels in the underground mine when higher bio blends were used.
Emissions-based maintenance	Engineering	 Training of operators on testing equipment 	 Bring diesel specialist in for training operators Regular repetition of task allowed operators to become proficient 	 Regular testing was done, and results were tracked and shared. These results were used to indicate pieces of

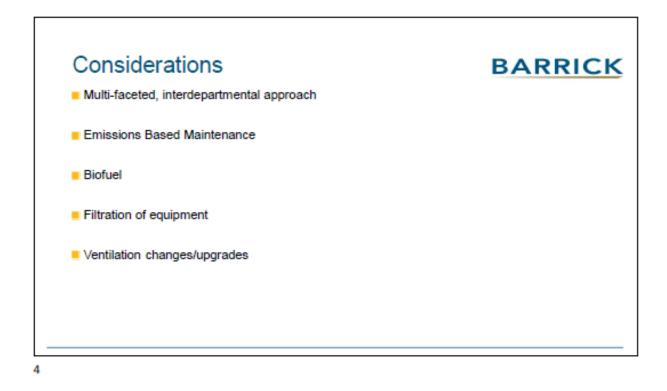
Controlstrategy	Controltype	Challenge of implementation	How challenges were overcome (Solutions)	Results/benefits of change
		 Getting regular emissions testing done 	 Included as part of the 250- hour preventative maintenance (PM) cycle Backpressure testing done as part of weekly checks 	 equipment that may have issues to address if the results were "off-trend." This became a reliable tool to help with decision making
		 Buy-in from maintenance department 	 Doing the tests and sharing results, especially smoke dot test results 	and evaluating any changes.
Multi-disciplinary effort	Administrative	 DPM seen as only an "Industrial Hygiene problem" Lack of understanding of what DPM is composed of Lack of understanding of sampling for DPM as opposed to previous standard for Respirable Combustible Dust (RCD) 	 Providing training on what DPM was and how it wasn't something that could be managed from one perspective. Reaching out to other sites to see how they have managed this issue. 	 We created the "DPM Management Committee" with representatives from different departments (H&S, maintenance, IH, engineering, reliability, management). This committee met on a weekly basis in the beginning and all changes were made through group consensus.

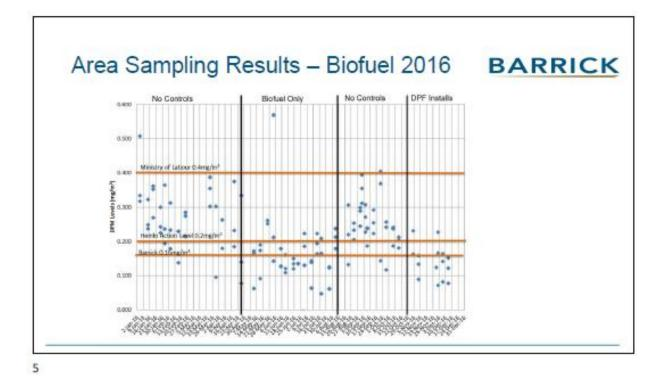
APPENDIX A: Example 1 - Barrick Hemlo DPM Management 2014-2021



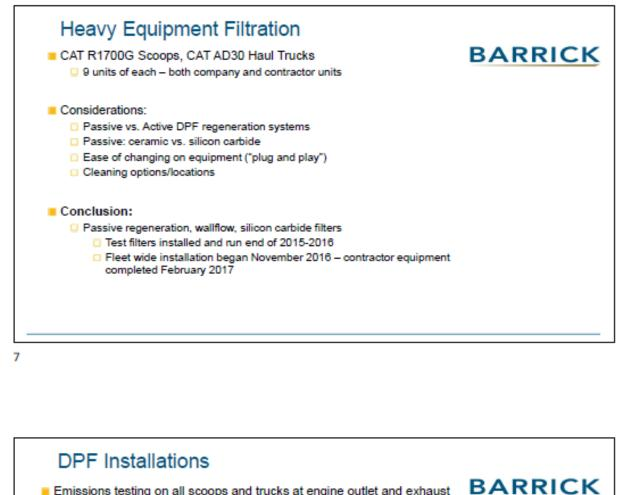








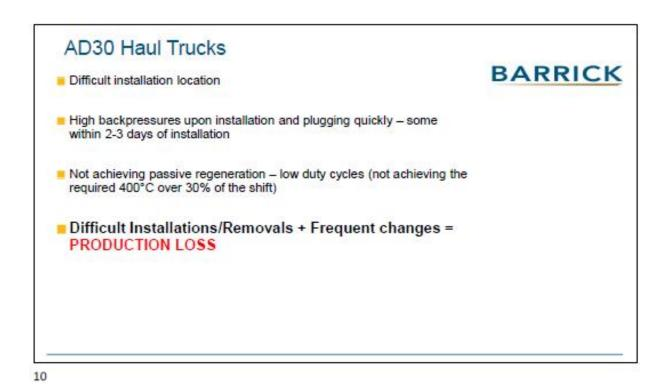
Equipment Filtration
Where to star?
Auxiliary equipment (personnel carriers, tractors etc.) vs. Heavy mining equipment (scoop trams, haul trucks)
Auxiliary Equipment
Large percentage of fleet
Lots of movement – locations not easily accounted for
Heavy Equipment
Approximately 72% of the fleet horsepower
Therefore, largest emissions volume
Working in proximity in mining areas



- Emissions testing on all scoops and trucks at engine outlet and exhaust outlet, includes CO, CO₂, NO, <u>NO₂</u> and <u>smoke dot</u> test capabilities
- Mechanics monitor backpressure with Magnehelic precision gauges
- Installation of data loggers to indicate engine back pressure levels will alarm in operator's cab
- Backpressure Rule 40 / 60 / 80 iwg

8




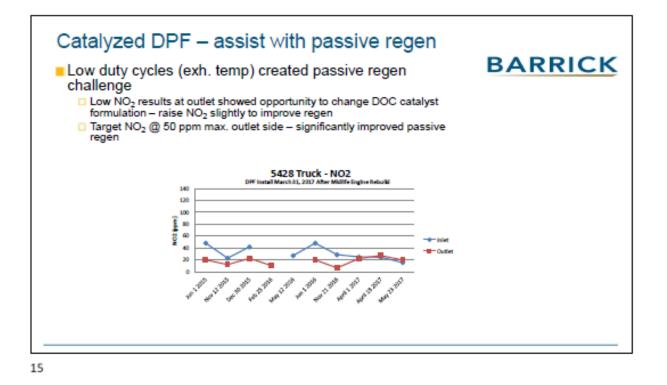


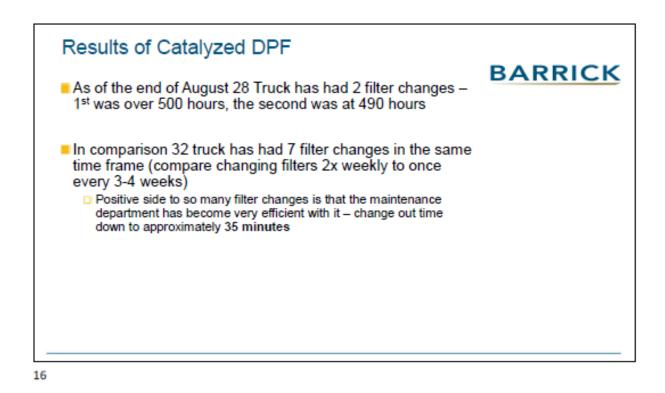


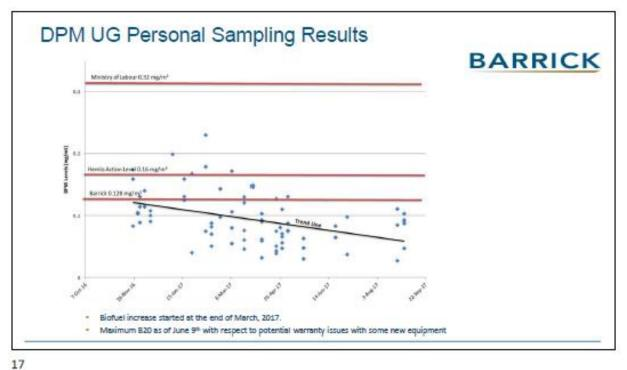




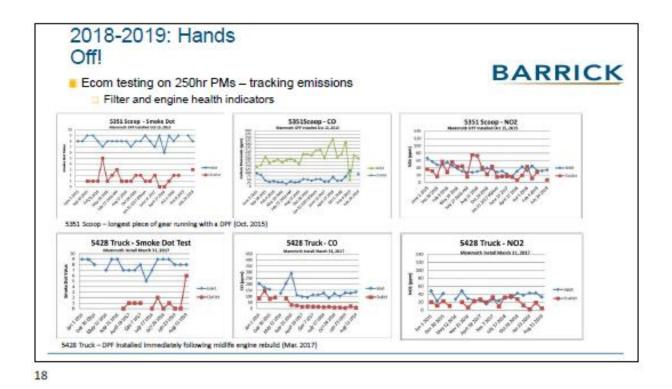


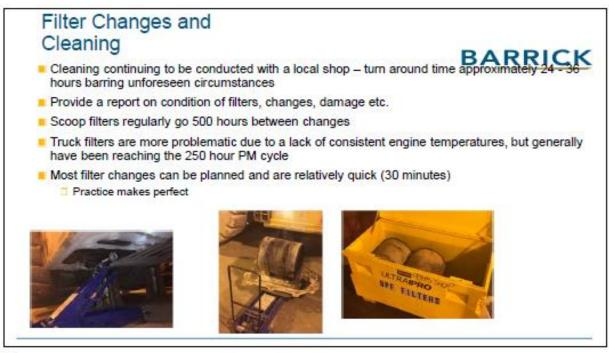




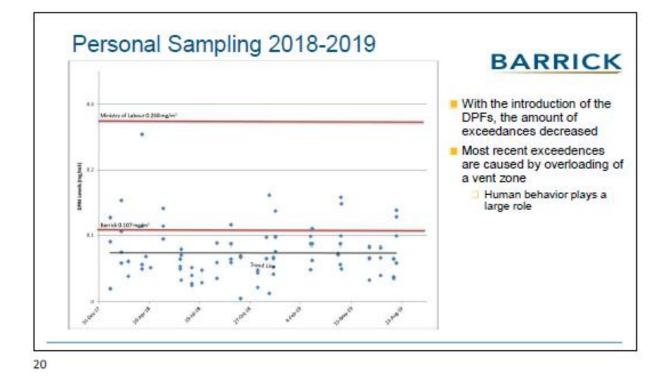


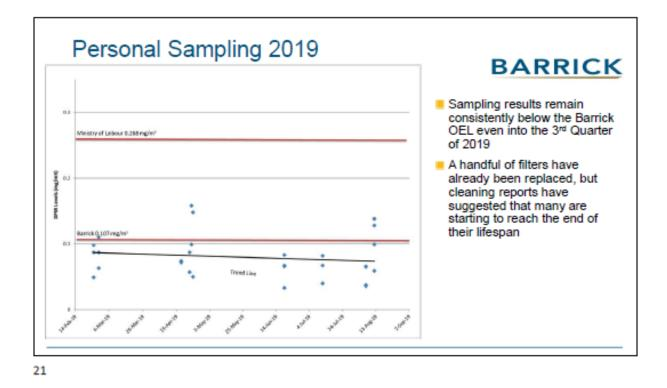
-1

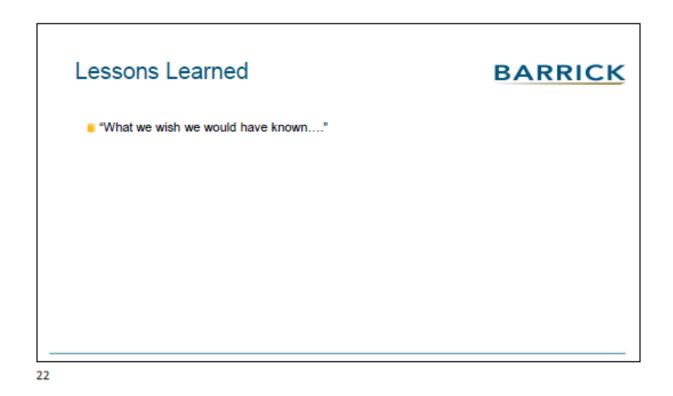


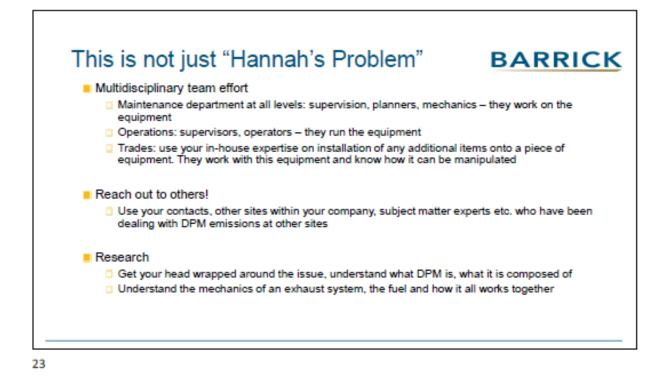


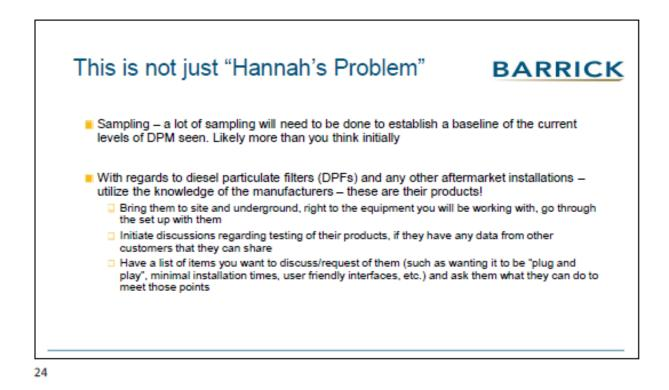


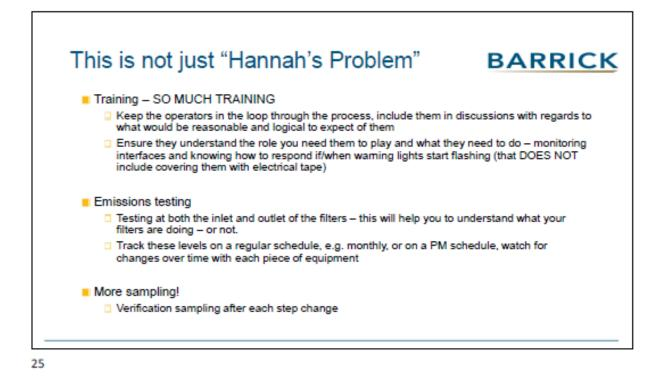


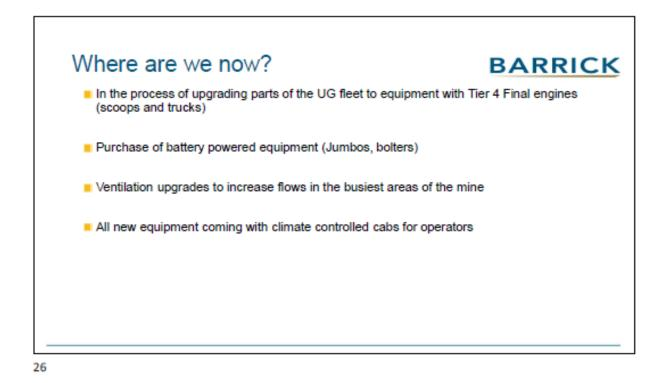


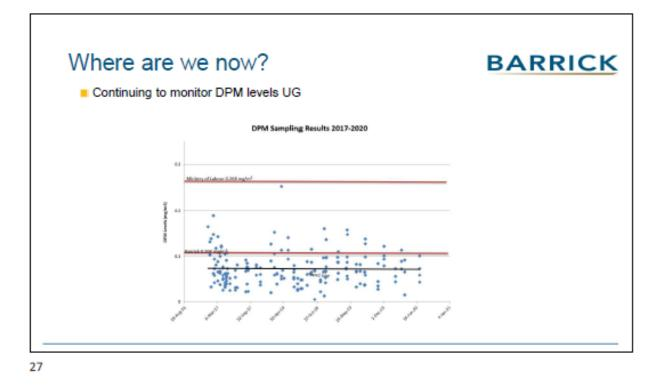












APPENDIX B: Example 2 - Musselwhite Mine DPF Installation Project



Musselwhite Mine DPF Installation Project

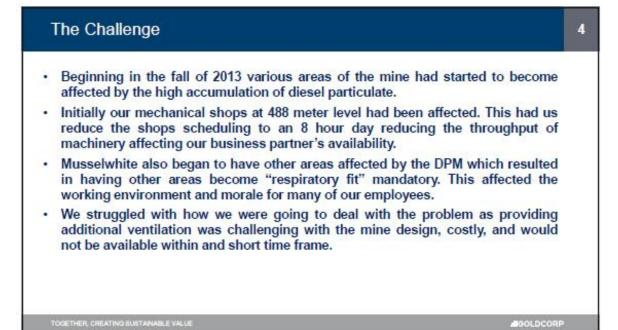
Being Responsible

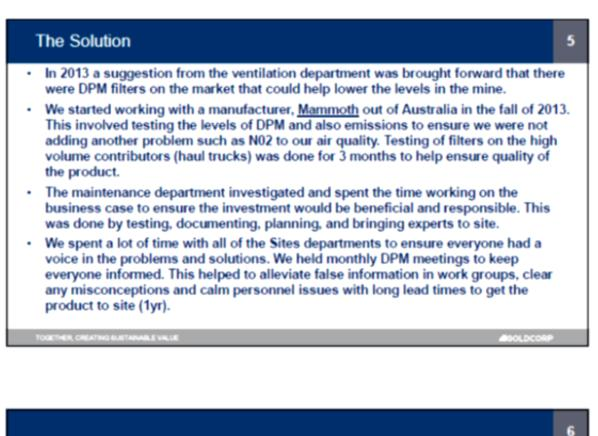
MDEC 2017

GOLDCORP





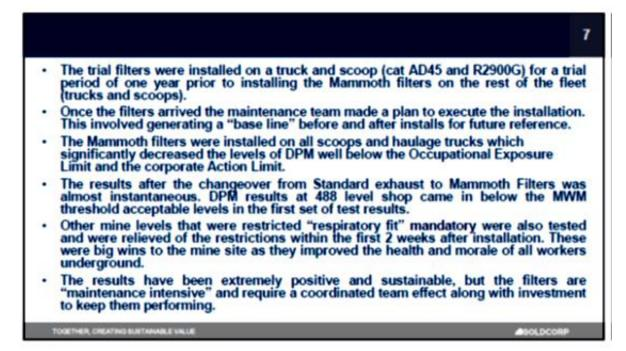




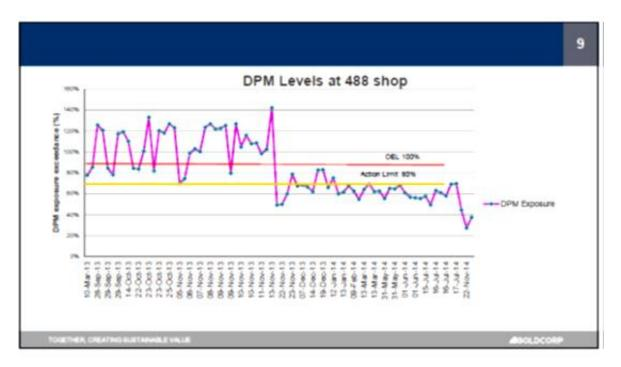
- Prior to the filters being installed there was numerous attempts to improve the shop DPM test results, with different changes to the ventilation and by installing large circular ceiling fans on the back to help move air out of the shop.
- Initial testing at 488 Shop resulted in high readings of DPM above the set Ministry of Labour Occupational Exposure Limits (OEL) of 0.256mg/m3. The Goldcorp Industrial Hygiene action limit is set to 0.2 mg/m3 which is 80% of the OEL. Any areas within the mine that had exposure levels above the action limit was designated a "respiratory fit" mandatory area.
- The number of samples taken during this testing period was 37 (10.5hrs) from a March 2013-November 2013. A number of other controls were implemented related to changing mine ventilation and dust suppression which had little to no success. The decision was made to reduce the Shop Maintenance shift work hours to (8hrs) reducing the exposure of DPM on the workers (samples taken from Nov2013-Nov2014).

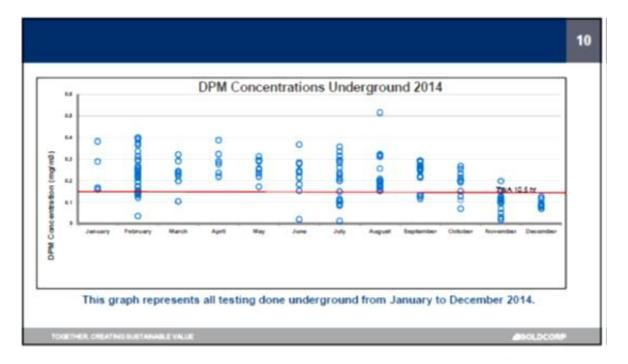
TOGETHER, CREATING SUSTAINABLE VALUE


-SOLDCOR!



		TWO			text Louisi (MITL) of T	
Agant	a how	10.5 hour	13 hour	& Detter	all 5 hour	12 hear
araantii (Mu)	6.01 mg/m3	8.0064 mg/m3	8.065 mg/m3	2.008 mg/m3	6.0001 mg/m3	6.004 mg/m3
(admisen (Cd)	0.01 mg/m3	8.0064 mg/m3	0.085 mg/m3	8.000 mg/m3	6.0051 mg/w3	0.004 mg/m3
carbon douightda	1.000	0.04 ppm	0.3 ppm	0.8 ppm	ILAS parts	0.4 ppm
uartein manaate (CO)	23 ages	34 pages	1.5 pairs	All papers	ES papers	1.0 pages
anterrept antiphtele	3 parm	8.2 ppm	2.5 (870	4 3997	2.4 ppr	2.00
to that (Cw)	6.62 mg/m3	0.011 mg/m3	542 mg/m3	0.038 mg/m3	8.02 mg/w-3	0.008 mg/m3
repper Kul-shat	1 mg/m3	0.064 mg/m3	0.5 mg/mk	8.8 mg/m3	0.55 mg/mit	0.4 mg/mit
report Kud-fume	6.2 mg/m3	6.1.3 inglinib	6.1 mp/mb	6.55 mg/m3	0.3 mg/m.3	0.06 mg/m3
Amathyl disubphide	0.5 ppm	0.32 ggm	8.25 ppm	0.4 ppm	0.25 ppm	0.3 ppm
densitiyi sulphide	\$0 ppm	6.4 pages	5 ppm	8 pages	5.1 mm	4
In the second sectors	0.000 mg/m3	0.397 mg/m3	Size manual	a page marked	6.118 mg/ml	6.111 mg/ml
and a set of same	ALC: HIGH PARTY	0.254 mg/m3	6.2 mg/mb	S.S.Conglett	B.J. market B.	#36 mg/m3
ethyl memorytan	0.5 ppm	0.52 ppm	10.27 ppm	2.4 ppm	0.21 pages	0.2
hydrogen solphide (H253	1 ppm	0.64 ppm	0.5 ppm	0.8 ppm	0.5 gam	6.4 ppm
NOCYANAMES	0.005 ppm	0.0037 ppm	0.0025 ppm	0.004 ppm	0.0025 (000	002 ppm.
and (Pb)	Edd mg/mb	(4.632 mg/m3	6.025 mg/m8	Eddingted	0.634 mg/m3	0.02 mg/m3
nanganetis (Mir)	6.2 mg/m2	0.13 mg/m3	6.1 mg/m3	6.55 mg/m3	0.3 mg/m.3	0.08 mg/m3
mana surge (Fig.)	0.023 mg/m3	(1636 mg/m3	0.013 mg/m3	0.02 mg/md	0.012 mg/m3	0.01 mg/m3
mathyl manuaghan	#3 ppm	0.32 ppm	8.25 ppm	0.4 ppm	0.25 ppm	0.2 ppm
a but a manuaptan	0.5 ppm	0.52 ppm	0.25 ppm	0.4 ppm	0.25 ppm	0.7.00**
white covide (NO)	25 ppm	36 ppm	12 pages	20-pages	53 paper.	10 pages
advogen daadde (NCO)	4.2 ppm	0.13 ppm	0.1 ppm	6.38 ppm	6.3 ppm	0.08 ppm
inspirable duri/furme	2 mg/m2	5.8 mg/mil	\$.5 mg/m3	2.4	A.S. org/m.k	3.2 mg/m3
dica - eristekalite	0.05 mg/m3	0.632 mg/m3	6.625 mg/m3	6.04 mg/m3	0.024 mg/m3	0.02 mg/m3
dice - quarte	0.3 mg/m3	0.064 mg/m3	0.05 mg/m2	E.M.mg/m3	0.051 mg/m3	didd mg/m3
dice - tripeli	0.3 mg/m3	0.064 mg/ml	0.65 mg/m3	6.08 mg/m3	0.451 mg/m3	0.04 mg/m3
Hear Engl - those from	6.1 mg/m3	0.064 mg/m3	0.05 mg/m3	E.M. mg/m3	0.001 mg/m3	8.04 mg/m3
figriene .	N5 ppms	22 ppm	18 pages	28 ppm	18 ppm	14 years
sulphur disable (902)	2 parm	3.3 (000	Xeem	2.6 ppm	Learn	6.8 ppm
hungston (W) - stortal	6 mg/m4	A.2 mg/mk	A.S. mg/md	4.mg/mit	2.4 mg/m 3	2 right-i






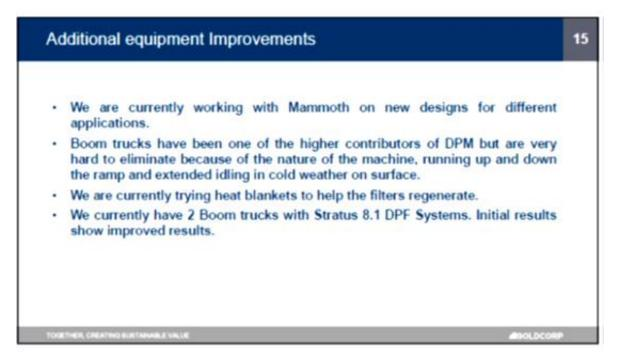


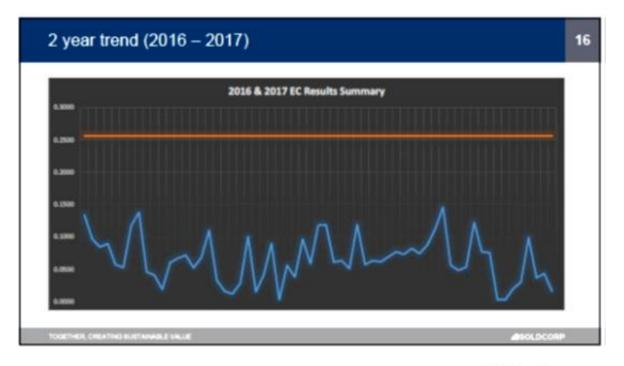






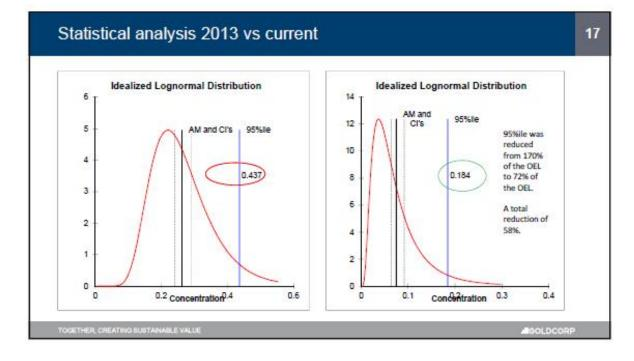














Additional resource material

Auxiliary Ventilation: Good Installation and Maintenance Practices for Miners

Free training resources on diesel emission hazards for all industries: Participant training manual and Leader presentation

Hazard alert: Diesel fuel tank vent systems and risk of flash fires

Infographic: Health effects of diesel exhaust in mines

Infographic: Proper use of respirators in mines and mining plants

Occupational Diseases in the Ontario Mining Industry: An update from the Occupational Cancer Research Centre

Ontario Ministry of Labour Diesel Survey of Mines and Mine Contractors

Ventilation Assessment for Underground Mines

